

### **SPECS AND DIMENSIONS**

#### Fly fabric:

D Polyester Ripstop PU coated Watercolumn: 3.000 mm

#### Innertent fabric:

D Nylon Ripstop with mesh and mosquito net entrance

#### Floor fabric:

D Nylon PU coated Watercolumn: 5.000 mm

Minimun trail weight: 2,1 kg/ 4 lb 10 oz

**Packaging Size:** 40 x 19 cm / 16" x 7.5"

Poles: aluminium poles 8,5 mm

Entrance: 1

#### LITETREKII

The Litetrek II is a tent for Trekking and Mountaineering.

The Litetrek II combines excellent space inside, stability and low weight. It was inspired by the structure of the expedition tents.

Despite the weight reduction it is very stable in moderate winds and the double wall construction offers an optimal ratio between ventilation and insulation. Additionally this tent construction assures that the inner tent stays dry, when it rains during the setup or the disassembling. The space inside is roomy and the two vestibules provide enough space for cooking and storing gear. The Litetrek II was especially designed to meet the requirements of a long trekking tour.

## **KEY FEATURES**





- 01 | 3S: SPEED SET UP SOLUTION
- 02 | SELF SUPPORTING CONSTRUCTION
- 03 | VESTIBULE FOR GEAR STORAGE AND COOKING WITH EXTENSION SOLUTION
- 04 | EXTENDABLE AND REPLACEABLE ANCHOR POINTS

## **WARRANTY**

SALEWA guarantees every product we sell. We put a great effort into every product to stand up to the use for which it was designed. We choose the best materials and pro vide you with the highest level of manufacture. If one of our products does not meet your expectations during its useful life, we promise to repair it, replace it, exchange it. SALEWA does not warranty products against normal wear and tear, unauthorized modifications or alterations, improper use, improper maintenance, misuse or neglect or if the product is used for a purpose for which it is not intended. Except as expressly set forth in these terms and conditions, SALEWA is not liable for any direct, indirect or consequential damages arising out of or resulting from the use of a SALEWA product.

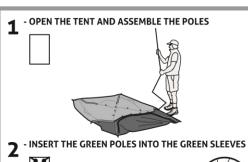
This warranty does not cover damages caused by impro per care, accidents or natural breakdown of materials over extendet time and use. All products should be retur ned to us for evaluation and will be repaired or replaced at our discretion. Damages due to accident or improper care will be repaired at a reasonable rate.

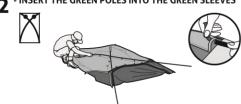
All registered product names are registered trademark and property from SALEWA.





LITETREK II





3 - INSERT OTHER END OF THE GREEN POLES INTO THE GREEN SLEEVES

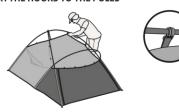








- ATTACH THE HOOKS TO THE POLES



6 - STRETCH THE VESTIBULES AND FIX THEM WITH THE PEGS FOLLOWING (I) (II)



#### 7 - OPEN THE VENTILATION TO AVOID HUMIDITY



8 - USE THE GUY LINES TO INCREASE THE STABILITY OF THE TENT AND FIX THEM FOLLOWING (I) (II) (III)









- ASSEMBLE / DISASSEMBLE
DURING THE ASSEMBLE AND DISASSEMBLE OF
THE TENT, SECURE THE POLES FIRMLY. DUE TO
THE TENSION, THE POLES MIGHT BE RELEASED
SUDDENLY AND HURT YOU OR OTHERS AROUND
(EYES, FACE, ETC.)

- FIX THE GUY LINES WITH THE PEGS



## **INNERTENT OPTIONS**

- THE INNERTENT IS ATTACHED WITH BUCKLES ON THE FLYSHEET





- TO INCREASE THE SPACE OF THE VESTIBULE FOR E.G. FOR COOKING DETACH SOME OF THE BUCKLES.







- TO REDUCE WEIGHT AND USE ONLY FLYSHEET DETACH THE INNERTENT BY RELEASING ALL BUCKLES.



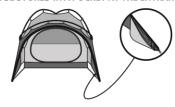


## **DOOR OPENING OPTIONS (FRONT DOOR)**



DOOR STORAGE (FRONT DOOR)
THE DOOR CAN BE STORED IN A POCKET AT THE ENTRANCE





## **STORAGE**

BEFORE STORING, DON'T FORGET TO DRY YOUR TENT COMPLETELY AS MOISTURE CAN LEAD TO MILDEW. REMOVE AS MUCH DIRT AND MOISTURE FROM YOUR TENT AS POSSIBLE. DO NOT STORE YOUR TENT COMPRESSED OR EXPOSED TO UV LIGHT FOR LONG PERIODS.

#### **CLEANING**

OPEN ALL DOORS, LIFT THE TENT AND SHAKE IT TO REMOVE DIRT. USE CLEAR WATER AND A SPONGE FOR CLEANING.



## TIPS ATTACH GUYLINES BEFORE FIRST USE





IF NOT IN USE STORE THE GUYLINES





# **WARNING!**

## NO FIRE



Keep tent away from flames or smoldering fires. Death by serious burns or suffocation is possible.



#### **VENTILATION**

Maintain adequate ventilation inside tent. Death by suffocation is possible.

## CAMPSITE



Aviod campsites with danger of falling rocks or tree limbs, lightning strikes, flash floods, avalanches or other hazards.

if you have aditional questions please contact SALEWA at www.salewa.com